
STYLE FOR MILES







WELCOME TO SITELINE SEE MORE. LEARN MORE. GET MORE.

When shopping for your new cabinets, we know it can feel a bit overwhelming. So many details, so many choices, so much potential confusion. With the assistance of our local, authorized Siteline dealers, we are here to help.

At Siteline, we deliver what you envision for your new kitchen, bath, mudroom, closet or laundry area. With a variety of style, material and finish/color choices, you can personalize new spaces to exactly your taste. We also offer a broad selection of interior options that customize your storage, fitting your unique needs.

By partnering with our local dealer experts, we bring our Siteline cabinets to your home knowing that we can deliver quickly, minimizing down time and reducing your stress during the mess. We invite you to see more, learn more and get more with Siteline.



CABINETRY SEE MORE. GET MORE.

TABLE OF CONTENTS

DECORATIVE LAMINATE CHOICES + STYLES

THERMALLY FUSED LAMINATE + THERMOFOIL

PAGES 3-6

WOOD CHOICES + STYLES

ALDER, CHERRY, MAPLE, RED OAK + PAINT

PAGES 7-17

ACRYLIC CHOICES + STYLES PAGE 18



DECORATIVE VENEER CHOICES + STYLES

DOMESTIC VENEER + RECONSTITUTED VENEER

PAGES 19-20

METAL DOOR CHOICES + INSERTS PAGES 21-23

PAGES 21-23

DECORATIVE LAMINATES COLORFUL. DURABLE. MODERN.



THERMALLY FUSED LAMINATES

Thermally Fused Laminate (TFL) cabinet doors and drawer fronts are designed for durability, featuring an outer layer that resists chips, scratches and dents. Our 12 TFL choices, available in matte and textured woodgrains are easy to clean. TFL doors and drawer fronts are made with a medium density fiberboard core, featuring a durable, thermally-fused decorative overlay coating.



THERMOFOILS

Thermofoil styles are designed for the heavy-duty kitchen, bath or other room. Our selection of 10 Thermofoil choices range from high gloss colors, to solid and super matte colors, as well as textured and woodgrain matte options. Thermofoil styles are created with a heat-sealed polymer that forms over the carefully selected medium density fiberboard, providing a smooth surface, durability for daily wear and tear, and excellent stability.

DECORATIVE LAMINATE CHOICES


THERMALLY FUSED LAMINATE: MATTE



THERMALLY FUSED LAMINATE: TEXTURED



THERMOFOIL: HIGH GLOSS



THERMOFOIL: PREMIUM

Chicago Concrete

4

Denver Concrete





Ghost Smartmatte

Ink Smartmatte



THERMOFOIL: SUPER MATTE

Tundra

Shadow Smartmatte




THERMOFOIL: SOLID MATTE

Polar





THERMOFOIL: TEXTURED



DECORATIVE LAMINATE STYLES THERMALLY FUSED LAMINATE | THERMOFOIL

THERMALLY FUSED LAMINATES Not all Thermally Fused Laminate finishes are available in all Thermally Fused Laminate styles.

Emerson, Textured Thermally Fused Laminate, Merapi, Slab Drawer Front



Harington, Textured Thermally Fused Laminate, Argent, Slab Drawer Front



THERMOFOIL Not all Thermofoil finishes are available in all Thermofoil styles.

Axel, Premium Thermofoil, Shadow Supermatte, 5-Piece Drawer Style Front



Donovan, Super Matte Thermofoil, Truffle, 5-Piece Drawer Style Front

Malone, Matte Thermally Fused Laminate, Burma, Slab Drawer Front



Langley, Super Matte Thermofoil, Tundra, 5-Piece Drawer Style Front



DECORATIVE LAMINATE STYLES THERMOFOIL CONTINUED

Not all Thermofoil finishes are available in all Thermofoil styles.

Murdoch, Matte Thermofoil, Polar, 5-Piece Drawer Style Front



Paxton, Premium Thermofoil, Chicago Concrete, Slab Drawer Front




Priestly, Textured Thermofoil, Gorge, Slab Drawer Front




FRAME DOOR OPTIONS


PFGCM-T, Super Matte Thermofoil, Tundra



PFGM-T, Super Matte Thermofoil, Tundra



PFG-T, Super Matte Thermofoil, Tundra



WOOD CHOICES TIMELESS. NATURAL. ENDURING.



ALDER

Perfect for a wide range of themes, medium density Alder has a fine, flowing grain pattern and naturally warm coloration. Alder can create both charm and drama in your home, and is ideal for drier climates. Infrequent, tight knots and pin holes are a part of the natural look of Alder. Available with 23 stains and glazes, and a clear finish option.



CHERRY

A luxurious choice for your home, moderately hard Cherry features warm color variation, which mellows with age adding character and grace. Cherry will vary from a light vanilla color to deep pink in its raw state, and become more red or copper in color when exposed to light. Pin holes, mineral streaks and sapwood are a part of the natural look of Cherry. Available with 23 stains and glazes, and a clear finish.



MAPLE


For a décor with minimal texture, Maple offers the beauty of a strong hardwood, featuring a more uniform appearance and tighter grain pattern. Mineral streaks are part of the natural look of Maple, varying in size and quantity, and appearing darker when stained. Maple styles will gradually amber or yellow over time. Available with seven stains and glazes, and a clear finish.




RED OAK

An enduring hardwood, Red Oak features sweeping flame-like grain patterns and distinctive texture. Red Oak is ideal for traditional and transitional rooms. Some darker mineral streaks are common in furniture quality Red Oak. Available with 23 stains and glazes, and a clear finish.


WOOD STAIN + GLAZE CHOICES




WOOD STAIN + GLAZE CHOICES CHERRY



WOOD STAIN + GLAZE CHOICES MAPLE



WOOD STAIN + GLAZE CHOICES RED OAK



PAINT CHOICES

Siteline painted finishes are designed to ensure color consistency and durability for your home. Our painted finishes are comprised of pigment layers to create consistency of color, depth of finish, luster and long-term durability. It is important to understand that all woods lose and gain moisture over time, which results in shrinkage or expansion. Because durability requires hardness, stress lines can appear in painted cabinetry at the corners of doors and at cabinet joints. These lines will be magnified by painted finishes but do not affect the durability.



PAINT CHOICES CONTINUED

Mink	Moody Blue	Moody Blue, Black Glaze	Moody Blue, Brown Glaze	Nimbus	Nimbus, Black Glaze
Opal	Opal, Black Glaze	Opal, Brown Glaze	Opal, Grey Glaze	Peppercorn	Platinum
Platinum, Black Glaze	Platinum, Brown Glaze	Raceway	Raceway, Black Glaze	Rhino	Riverway
Riverway, Black Glaze	Riverway, Brown Glaze	Tavern	Tiger	Titanium	Titanium, Black Glaze
Umber	Umber, Black Glaze	Willow	Willow, Black Glaze	Willow, Brown Glaze	

Not all Wood styles are available in all wood choices, all stain colors or all painted colors.

Bennett, Red Oak, Cobblestone, Black Glaze, 5-Piece Drawer Front



Fleming, Cherry, Harvest, Black Glaze, 5-Piece Drawer Front



Christie, Cherry, Autumn, Brown Glaze, Slab Drawer Front




Franklin, Maple, Natural, 5-Piece Drawer Front



Coulter, Maple/MDF, Platinum, 5-Piece Drawer Front



Fulton, Maple/MDF, Riverway, Slab Drawer Front



Not all Wood styles are available in all wood choices, all stain colors or all painted colors.

Gallagher, Maple/MDF, Willow, 5-Piece Drawer Front



Hampton, Maple/MDF, Mink, 5-Piece Drawer Front



Libby, Alder, Penny, 5-Piece Drawer Front



Newton, Red Oak, Thicket, Slab Drawer Front



Keegan, Maple/MDF, Tavern, 5-Piece Drawer Front



Sheridon, Cherry, Harvest, 5-Piece Drawer Front



Not all Wood styles are available in all wood choices, all stain colors or all painted colors.

Swanson, Alder, Malbec, Slab Drawer Front



Willoughby, Maple/MDF, Nimbus, 5-Piece Drawer Front



Tomlinson, Maple/MDF, Aquasphere, Slab Drawer Front



Ziegler, Maple, Toffee, 5-Piece Drawer Front



Walton, Alder, Pebble, 5-Piece Drawer Front



FRAME DOOR OPTIONS

PFG, Maple/MDF, Mineral,



Not all Wood styles are available in all wood choices, all stain colors or all painted colors.

PFGATM, Maple/MDF, Mineral



PFGCM, Maple/MDF, Mineral



PFGGM, Maple/MDF, Mineral



PFGM, Maple/MDF, Mineral





PFGXM, Maple/MDF, Mineral



QRTMM, Maple/MDF, Mineral


ACRYLIC CHOICES + STYLES VIBRANT. GLAMOROUS. CHIC.

If your kitchen or bath needs a little spicing up, perhaps an Acrylic finish is just the fix. Perfect as an accent or for the whole room, Acrylics are polymer high gloss, durable finishes applied to carefully selected medium density fiberboard for maximum color clarity and consistency. Our Acrylics feature a co-extruded polymer top layer which maximizes scratch resistance. Available in five high gloss choices.



All Acrylic styles are available in all Acrylic colors.

Amici, Acrylic, Caliente, Matching Edgebanding, Slab Drawer Front





DECORATIVE VENEER CHOICES EXPRESSIVE. DISTINCT. REFINED.

DOMESTIC VENEER

Domestic Veneers are created from slices of wood, showcasing variations of weather, soil content and growing seasons of the natural habitat. Slicing for our flat cut Domestic Veneers is done parallel to a line through the center of the log, the result is a combination of cathedral and straight grain patterns. Flat cut veneers are most often used to produce high quality architectural millwork, and are applied to medium density fiberboard. Domestic Veneers are not grain-flow-matched on doors and drawer fronts. Available in four fashionable options, and a variety of finishes. Consult your authorized Siteline dealer for more information.



RECONSTITUTED VENEER

Reconstituted Veneers are high quality, re-engineered wood products made from fast-growing trees, harvested from environmentally managed forests in Africa, and supplemented with plantation-grown Poplar from Italy. The logs are trimmed, sawn to length, peeled and dried, then the veneer is dyed to produce the desired color. The dyed veneer is glued, stacked and pressed into large rectangular blocks which are sliced at precise angles to produce the desired grain patterns, then applied to medium density fiberboard. As with fabric, Reconstituted Veneers have dye lot differences in color and graining which is normal. The veneer is not grain-flow-matched on doors and drawer fronts. Available in six upscale options. Consult your authorized Siteline dealer for more information.



DECORATIVE VENEER STYLES Domestic | reconstituted

DOMESTIC VENEER

Available in all four Domestic Veneers.

Dyson, Flat Cut Cherry, Natural, Satin Sheen, Slab Drawer Front



RECONSTITUTED VENEER

Available in all six Reconstituted Veneers.

Cantor, Quartered Gun Metal Ebony, Natural, Satin Sheen, Slab Drawer Front



Cumberland, Quartered Walnut, Natural, Satin Sheen, Slab Drawer Front



METAL DOOR CHOICES + INSERTS COMPLEMENTARY. INSPIRED. VOGUE.

Our Metal doors are the ideal choice to create a focal point for your new kitchen or bath. Made of sturdy aluminum, these styles are available in five contemporary finishes with a variety of inserts to finish the look.

CHOICES



GLASS INSERTS Available in Kelso style only.



ACRYLIC INSERTS Available in both Kelso and Lima styles.


Alpine White	Black	Bordeaux	Cappuccino	Cobalt Blue	Kiwi
Latte	Light Grey	Opal White	Oxide Red	Signal Red	Stone Grey
Turquoise	White				

METAL DOOR CHOICES + INSERTS COMPLEMENTARY, INSPIRED, VOGUE,

RECYCLED LEATHER INSERTS Available in both Kelso and Lima styles.



RESIN INSERTS Available in Kelso style only.









Swept Silver



Wisp Silver







22


METAL DOOR STYLES COMPLEMENTARY. INSPIRED. VOGUE.

Each Metal Door style available in select finishes.


Kelso, Graphite, Strand Iron Resin Insert



Lima, Natural Aluminum, Kiwi Acrylic Insert







Siteline Cabinetry offers style for miles. Like hundreds of miles, in fact. We invite you to take a closer look, and find out what a remodeling companion or new construction asset like Siteline can do for your next project. To see more and learn more, visit **SitelineCabinetry.com**.

To avoid dimensional changes in or damage to components of finished wood cabinetry, we recommend maintaining your environment between 25% and 50% relative humidity and a temperature range of 40 to 100 degrees.